www.eti.co.uk



"Delivering the low carbon energy jigsaw. Will the technology and incentive pieces fit."

Peter Dodd



©2012 Energy Technologies Institute LLP


The information in this document is the property of Energy Technologies Institute LLP and may not be copied or communicated to a third party, or used for any purpose other than that for which it is supplied without the express written consent of Energy Technologies Institute LLP.

This information is given in good faith based upon the latest information available to Energy Technologies Institute LLP, no warranty or representation is given concerning such information, which must not be taken as establishing any contractual or other commitment binding upon Energy Technologies Institute LLP or any of its subsidiary or associated companies.

Energy Technologies Institute (ETI)

Addressing the challenges of climate change and low carbon energy

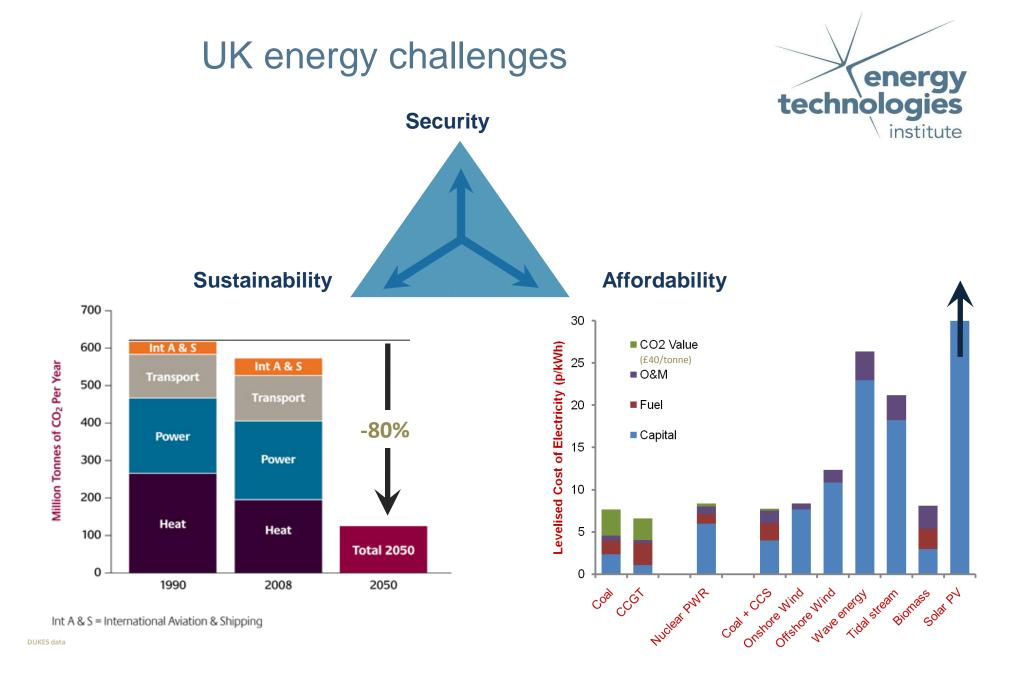
- Improving energy usage, efficiency, supply and generation
- Demonstrating systems and technologies
- Developing knowledge, skills and supply-chains
- Informing development of policy, regulation and standards
- Enabling deployment of affordable, secure, low carbon energy systems

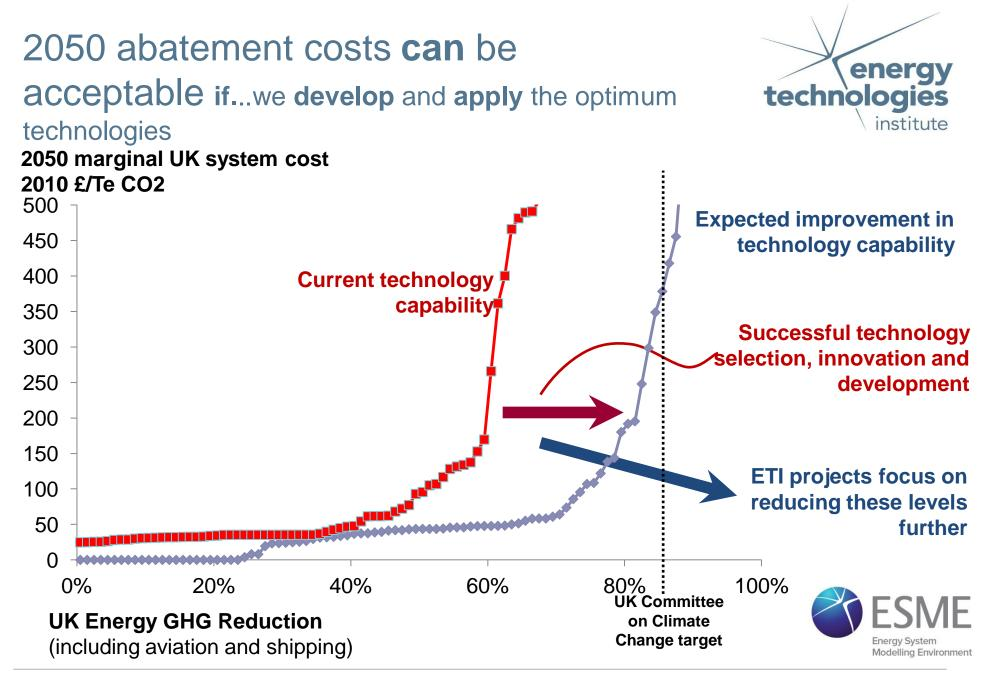


Part 1



The Objective





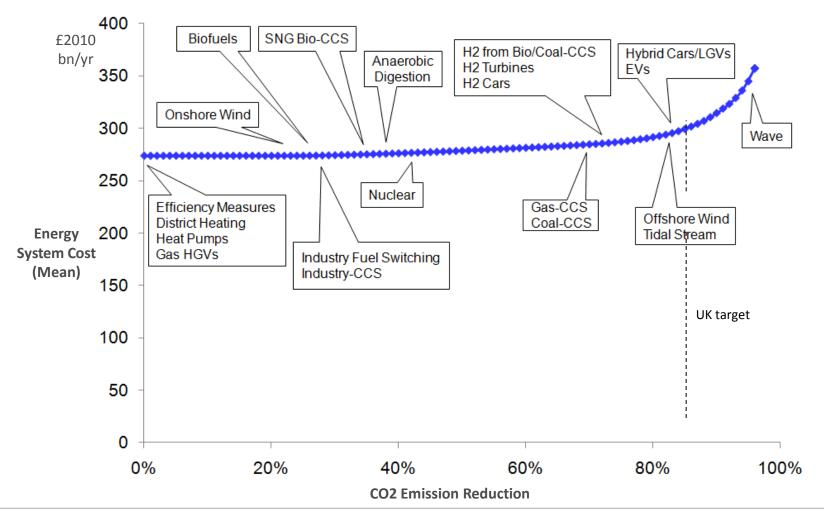
Part 2



How to do it

2050 abatement costs are broadly flat through 50% with fuel switching increasingly highlighted





With innovation 2050 abatement costs are affordable (0.7% GDP/year) with biomass and CCS as key levers



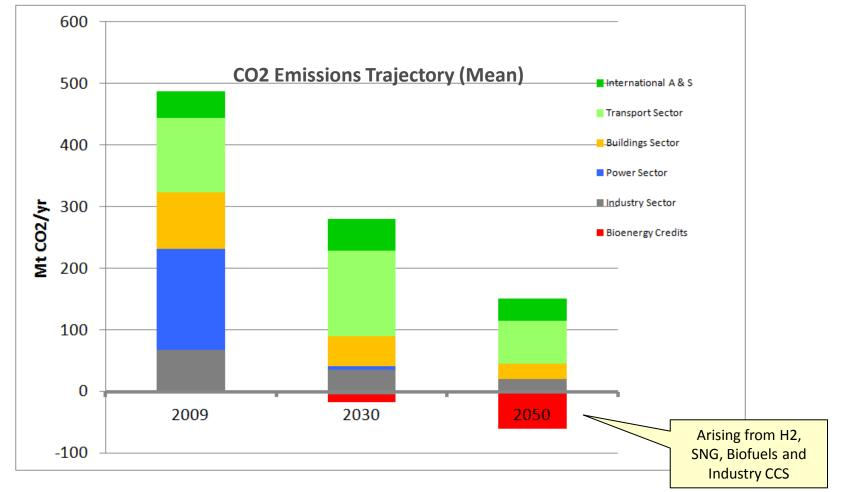
£2010(Mean)/year	v2.0
Total system cost	£294bn
Abatement cost	£26bn
Average cost	
	£51/tCO2
Marginal cost	£360/tCO2
No biomass	+£44bn
No CCS	+£42bn
No nuclear	+£4bn
No tech devt* Assumes current tec	hnology cost/performar

260 270 280 290 300 310 320 330 fbn/year

Total System Cost



CO₂ emissions trajectory – end use sectors bear unequal burdens, led by the power sector

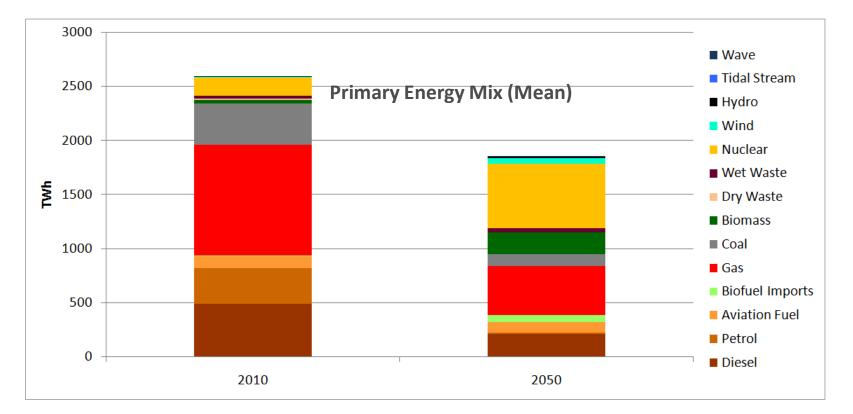


technologies

institute

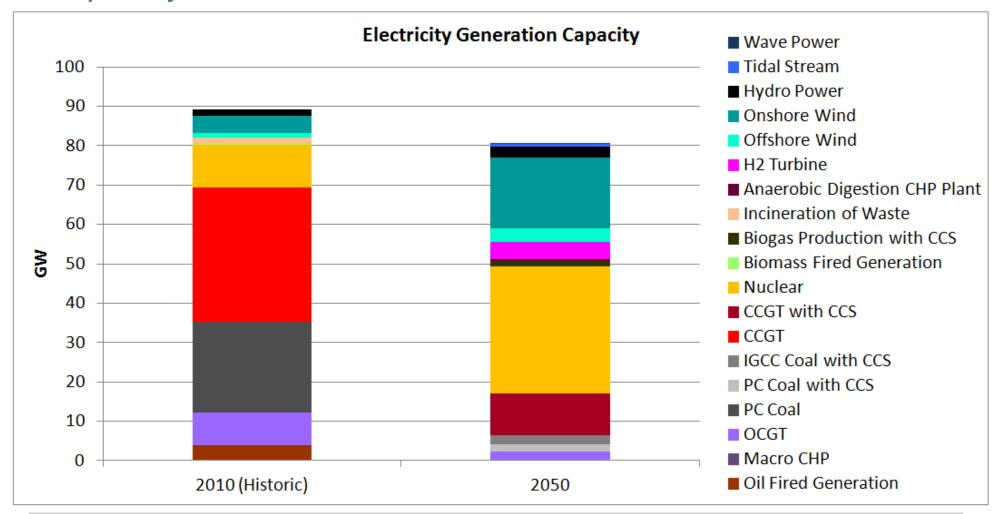
2050 primary energy diversifies, with nuclear and gas as pillars, and 50% of energy imported







Nuclear, Onshore Wind and CCGT CCS will provide the bulk of Generating Capacity



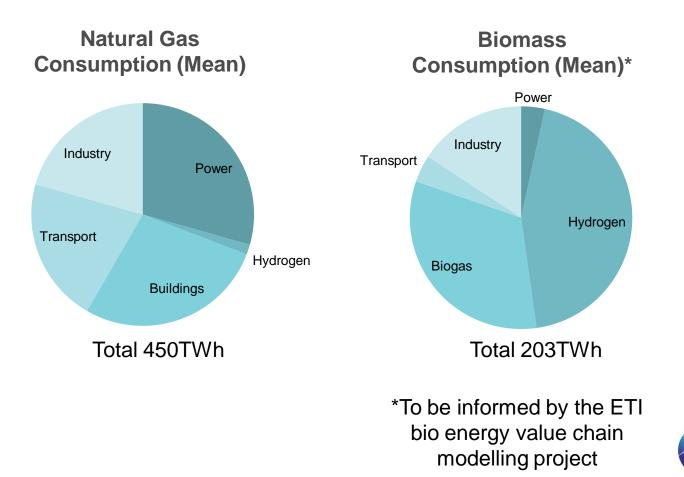
energy

institute

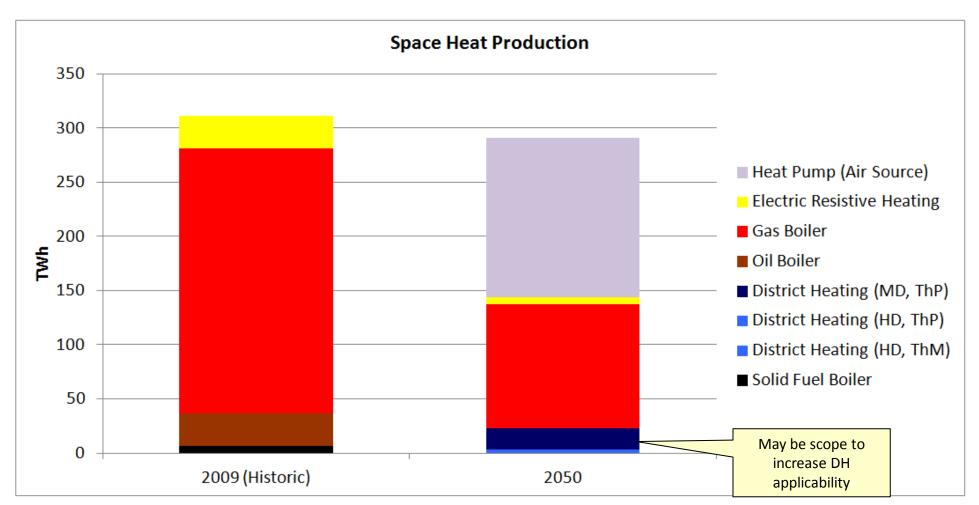
technologies

There appear more diverse roles for natural gas and biomass (in conjunction with CCS)





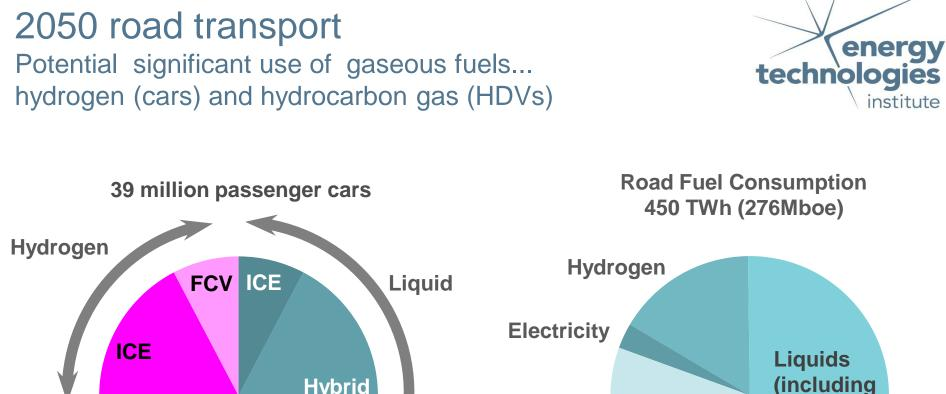
2050 Space heating : Gas likely to persist, but the majority of dwellings are likely to be heated by electricity (heat pumps)



energy

institute

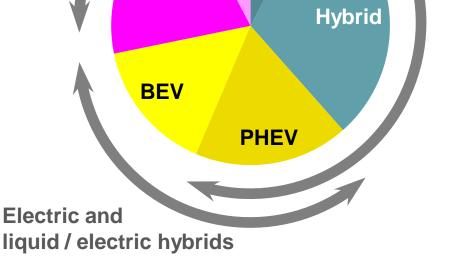
technologies



Gas

(LNG in HGVs and

CNG in buses)

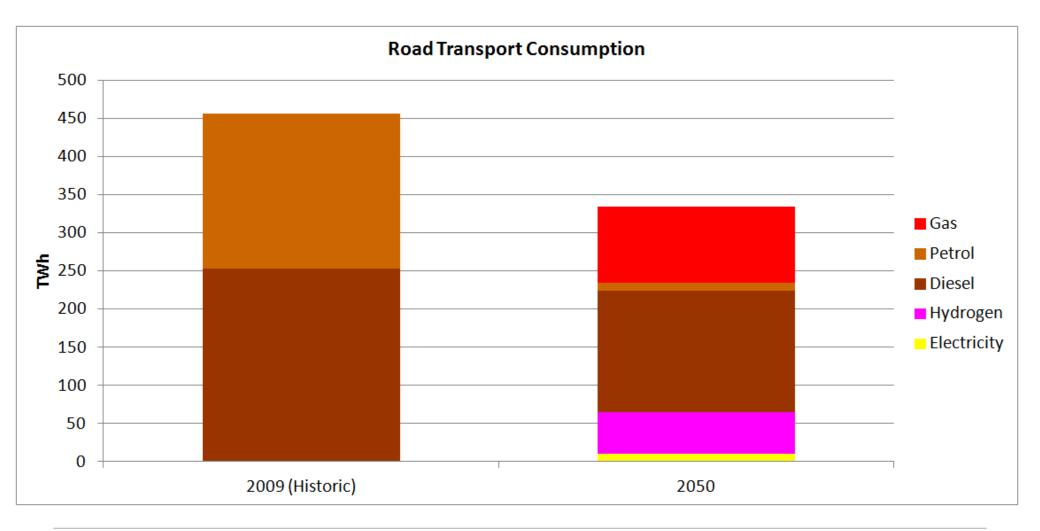




biofuels)

Fossil Fuels will be the mainstay of transport





Technology strategy vs reality



- The technology "engineering" story is logical and complete.
- A system wide approach
- Least cost
- Knows where it wants to get to starts in the right place.
 But
- Unlikely to happen in that way in a messy world
- Can't predict disruptive technologies
- Can't guarantee innovation will be adopted
- Cant predict regulatory and financial constraints very well.

Part 3



Can we get there?

What the energy sector in 2050 might look like depends on



- Technology Innovation can change things
- Regulation Drives and shapes investment
- Investment The key constraint

Economics should help us assess what will happen

- 1. What kind incentives for innovation?
- 2. Regulation can enable or prevent investment
- 3. critically determine where the investment goes

Innovation Economics

1) How does innovation happen

2) How to make it happen faster

3) More efficiently



Incentives to Innovate in energy?



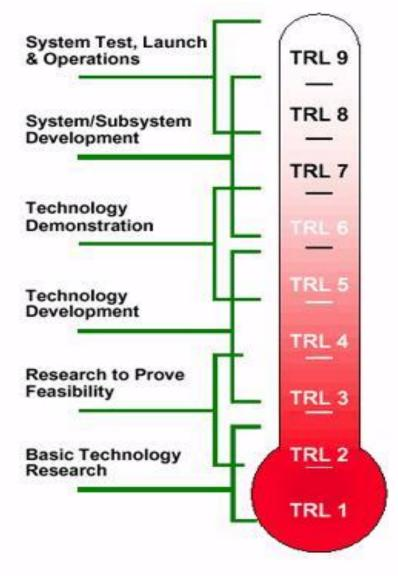
Pattern of innovation depends on characteristics of markets and returns they offer.

Cars vs Power Station	S
-----------------------	---

	Cars	Power stations
Lifespan	10- 15years	40-50+ years
Numbers	Hundreds of thousands	Dozens at most
Regulation	Predictable	Unpredictable
Market	Global	National +
Payback	< 5 years	>20 years
Innovation	High mkt driven, continuous	Slow not incentivised

Technology development takes time

"The market" risk of a gap? **ETI/TSB etc** Academia





Applied Innovation, what ETI does..



Technology development projects

Frequently focused around SMEs

ETI additionality: project targeting and specification and integration, skilled inputs for business development, governance and technical support for start-ups, potential market access routes

£5-15m, 2-4 years

Technology demonstration projects

Large projects delivered primarily by large companies, system integration focus.

ETI additionality: project targeting, specification and integration, skills, technologies, market access routes, policy development influence, effective risk management through scale of financial and technical leverage, engineering leadership

£15-30m+, 3-5 years

- ETI additionality increases with progress towards 'big projects' impact is significant at all levels
- Additionality is delivered at all levels through depth of engineering, technology and policy engagement *at system integration level* coupled with involvement of ETI Member's staff

Knowledge Building projects

ETI additionality: ability to target and specify project effectively and provide integration of outputs, connection to policy development

<£5m, 6-24 months

Technology: Investment in innovation matters technologies



"I call my invention 'The Wheel', but so far I've been unable to attract any venture capital."

Regulation



Traditional

- Regulators understand established sectors
- Regulation of individual markets, not system –wide, doesn't capture externalities effectively.
- Lowest overall system cost is not a determining factor.
- Aim to be predictable and offer incentives for incremental change not big jumps

Low carbon policy

- Incentivise new technologies with short term subsidies/requirements
- Many different kinds of intervention, quite confusing
- What is next EMR or something else?

Incentives to invest: Future regulatory regime



Mixed signals

deter innovation deter investment



Incentives to invest, or not?



- Expected Returns
- Cost of capital govt vs private
- Long term regulatory certainty
- Low demand risk
- Low technology risk
- Ability to enter and exit Market
 exposure
- Capital requirements







The pieces can fit together. We can hit 2050 carbon targets if :

1) Strategy and innovation

- We know what we are trying to achieve
- Invest in Innovation and encourage its development and implementation in time.
- We minimise costs of decarbonisation through understanding the energy system and objectively investing in viable technologies.

2) Regulation

• The policy and regulatory regime is predictable in the long term and friendly

3) Capital

- We drive out risk to drive down expected rate of return.
- We acknowledge new types of investment and investor will be needed in energy and act to attract them.



Energy Technologies Institute Holywell Building Holywell Park Loughborough UK LE11 3UZ



For all general enquiries telephone the ETI on +44 (0)1509 202020.



For more information about the ETI visit www.eti.co.uk



For the latest ETI news and announcements email info@eti.co.uk



The ETI can also be followed on Twitter at twitter.com/the_ETI